

# INJECTORS DL 33 OIL

# CHARACTERISTICS

- EXTERNALLY ADJUSTABLE FLOW:

MIN 0.016 cm<sup>3</sup> (0.001 cu.in.) Max

0.049 cm<sup>3</sup> (0.003 cu.in.)

### - PRESSURES:

MIN 52 BAR (760 PSI.) MAX 69 bar (1000 psi)

USABLE LUBRICANT:

MIN. OIL 32 CST

## **A**PPLICATIONS

- WIND TURBINES
- BRIDGE CRANES
- TOOL MACHINES
- CANNING INDUSTRY
- GLASS INDUSTRY

Advantages

# **INJECTOR DL-33 OIL**

The DL-33 OIL injector was designed to provide lubricant on the friction points through the feed line pressure.

To facilitate flow rate adjustment, the numbers 1 to 4 are on the adjustment nut, which correspond to one turn. Each turn corresponds to  $0.026 \text{ cm}^3$  (0.016 cu.in).


The flow rate is adjustable externally in order to allow regulation of the needed quantity of lubricant.



These injectors have a built-in visual indicator to check their operation. They are available with one to seven outlets.

Each injector mounted on the manifold can be easily replaced or inspected without removing the assembly and without intervening on fittings and piping.

They can be installed in any position and can be used with other types of injectors, should this be necessary. They are also interchangeable with components in the reference market.




## **TECHNICAL CHARACTERISTICS**

 MODULARITY
 EASY IMPLEMENTATION OF THE SYSTEM

TECHNICAL CHARACTERISTICS								
Usable lubricant	Flow rate		Operating pressure					
Oil	Min	Max	Min	Мах	typical	reload		
Min 32 cSt	0.016 cm³ (0.001 cu.in.)	0.049 cm³ (0.003 cu.in.)	52 bar (760 psi)	69 bar (1000 psi)	59 bar (860 psi)	10 bar (145 psi)		

Adjustment 0.016 cm<sup>3</sup> (0.001 cu.in) per turn with a maximum of 2 turns.



# INJECTORS DL 33 OIL

105

117
[4.61]

1526215

Regolazione: 0,016cc/giro

Adjustment: 0.001cu.in/turn

<u>Ch. 7/16″</u>

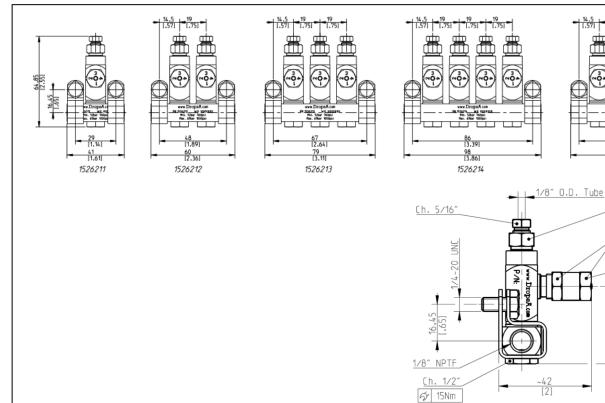
<u>Ch. 1/2″</u>

34.8

1

14.5

## DIMENSIONS



## **ORDERING INFORMATION**

INJECTOR FOR OIL						
Part number	Outlets	Dimensions in mm [in.]				
		А	В			
1526211	1	29 – [1.14]	41 – [1.61]			
1526212	2	48 – [1.89]	60 – [2.36]			
1526213	3	67 – [2.64]	79 – [3.11]			
1526214	4	86 – [3.39]	98 – [3.86]			
1526215	5	105 – [4.13]	117 – [4.61]			
1526216	6	125 – [4.92]	137 – [5.39]			
1526217	7	144 – [5.67]	156 – [6.14]			

## **SPARE PARTS**

- 1526210 Injector valve 1525518 Bracket
- 1524545 **Fixing screw**

#### Notes:

- 1. The injectors include the compression nut and ring for  $\emptyset$  1/8" pipe.
- 2. The injectors have VITON gaskets. Check the compatibility with the use of synthetic lubricant.
- 3. For injectors with manifold, two assembly brackets are included with relative 1/4" 20UNC hex-head screws.
- 4) With the indicator head tightened, the outlet is 0.016 cm<sup>3</sup> (0.001 cu in).



#### Distributor info:

### C2300PE WK 12/18